



Planning, Environment & Economy, Flintshire County Council, County Hall, Mold, Flintshire, CH7 6NF.

Chief Officer: Mr Andrew Farrow

Legend



Planning Application Site

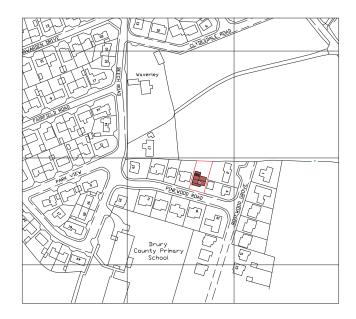


Adopted Flintshire Unitary Development Plan Settlement Boundary This plan is based on Ordnance Survey Material with the permission of the Controller of Her Majesty's Stationery Office. © Crown Copyright. Unauthorised reproduction infringes Crown Copyright and may lead to prosecution or civil proceedings. Licence number: 100023386.
Flintshire County Council, 2020.

Map Scale 1:1250

OS Map ref SJ 2964

Planning Application **61720**



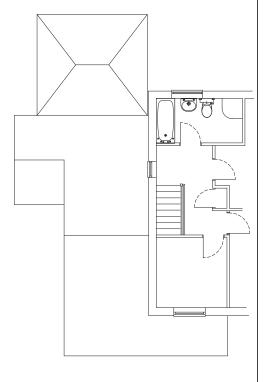
SITE LOCATION PLAN - Scale 1:2500



BLOCK PLAN - Scale 1:500

conservatory kitchen foyer utility lounge garage hall

EXISTING GROUND FLOOR



EXISTING FIRST FLOOR

GANCHITECTS
RIBA Chartered Practice

Studio 16, Mold Business Park, Wrexham Rd, Mold. CH7 1XP

7 Pinewood Road, Drury. T 01352 744889 F 01352 700769 E: admin@jigarchitects.com prowing title Location plan and existing plans

The Contractor is responsible for checking all dimensions, tolerances and references. Any discrepancy is to be notified to jig before proceeding with the work. Where an item is covered by drawings to different scales, the larger scale drawing is to take precedence. Do not scale drawings, figured dimensions are to be worked to in all cases. This drawing is copyright © jig architects

Mr & Mrs M Peers.

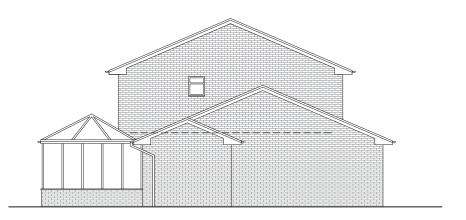
extensions.

Scale 1:100 @ A3 JIG1398/16 B-A04 Date Oct '18

Sun room, bedrooms and garage



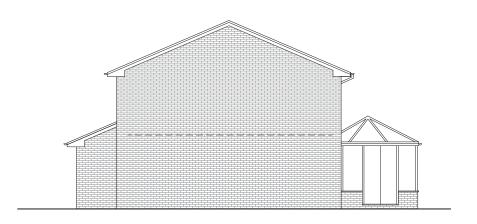
EXISTING FRONT ELEVATION



EXISTING SIDE ELEVATION



EXISTING REAR ELEVATION



EXISTING SIDE ELEVATION

Studio 16, Mold Business Park, Vrexham Rd, Mold. CH7 IXP

T 01352 744889 F 01352 700769 E admine]jgarchitects.com

The Contractor is responsible for checking all dimensions, tolerances and references. Any discrepancy is to be notified to jilg before proceeding with the work. Where an item is covered by drawings to different scales, the larger scale drawing is to take precedence. Do not scale drawings, figured dimensions are to be worked to in all cases

This drawing is copyright jig architects

Jig architects

Jig architects

Jig architects

Project

Sun room, bedrooms and garage extensions.

7 Pinewood Road, Drury.

To Pinewood Road, Drury.

Other Existing Elevations

Other & Mrs M Peers.

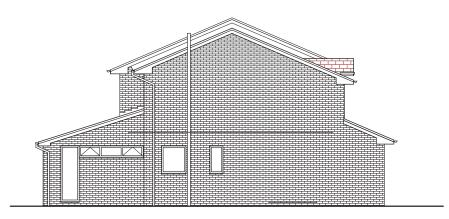
Socie 1:100 @ A3

Jig A398/16

Drown jdi
Dote Oct '18



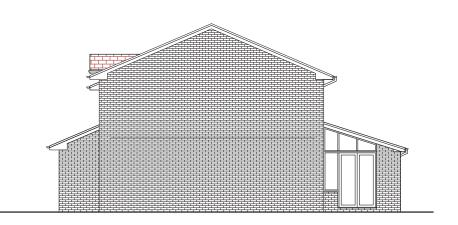
PROPOSED FRONT ELEVATION



PROPOSED SIDE ELEVATION

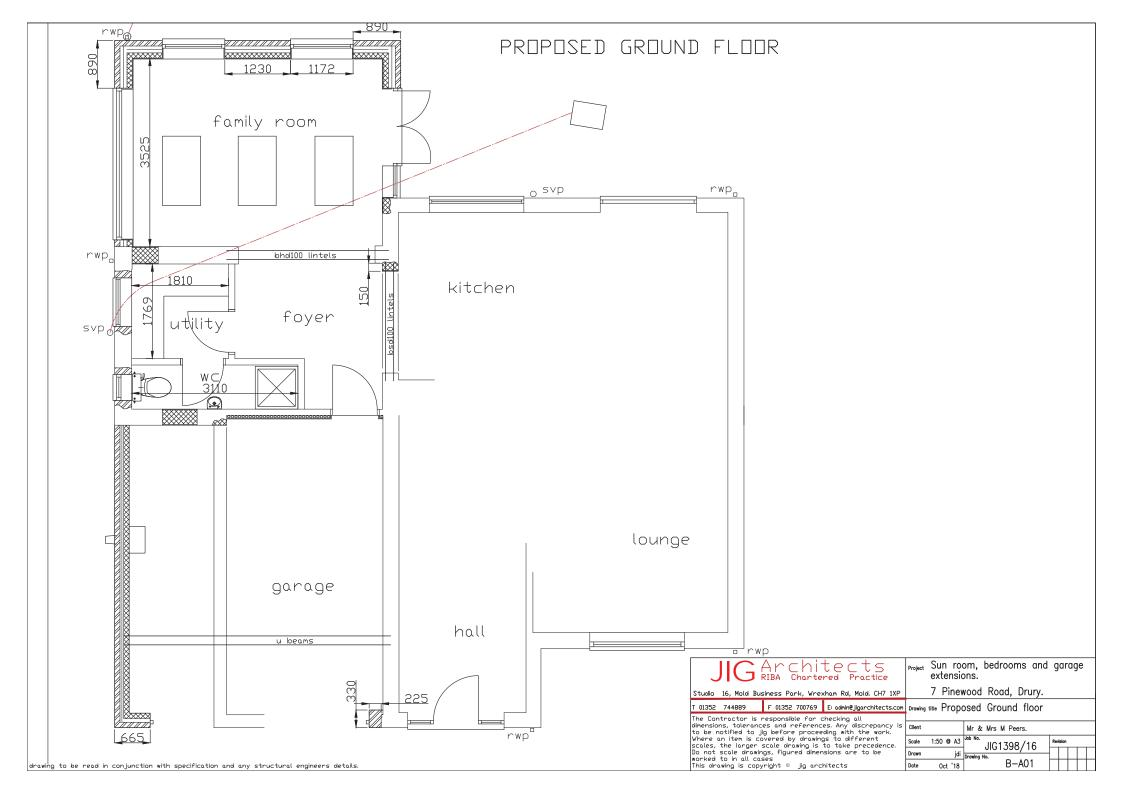


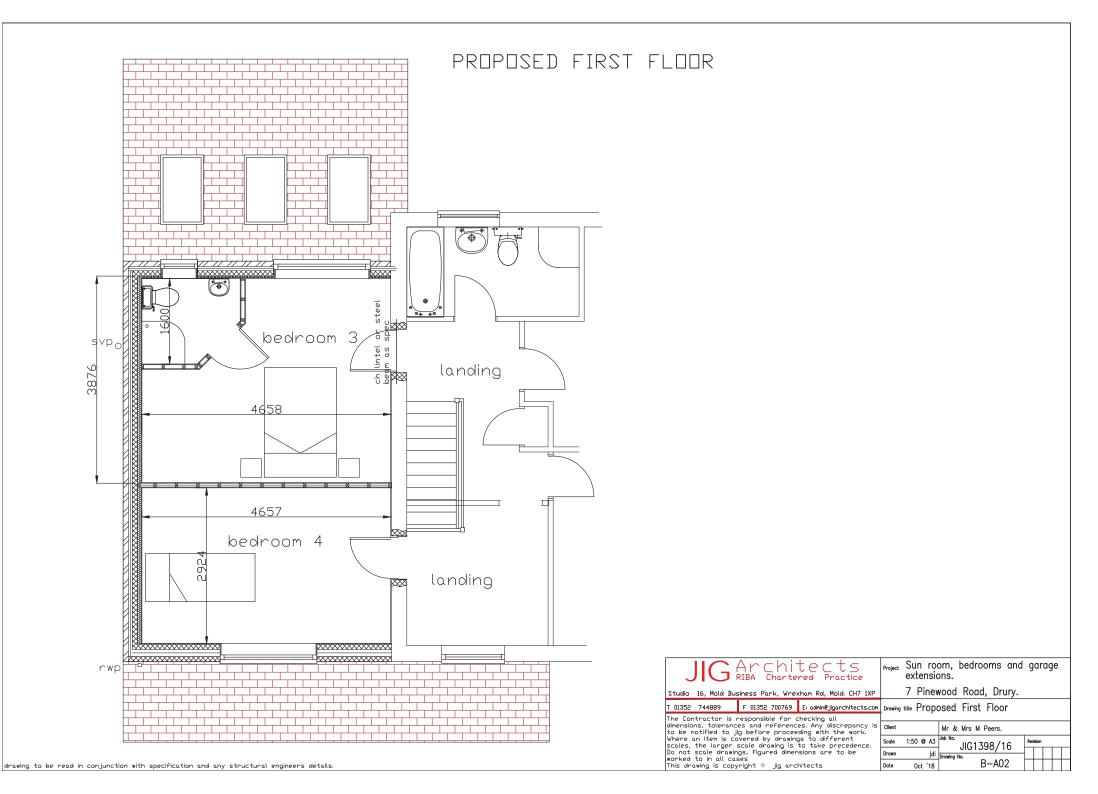
PROPOSED REAR ELEVATION



PROPOSED SIDE ELEVATION

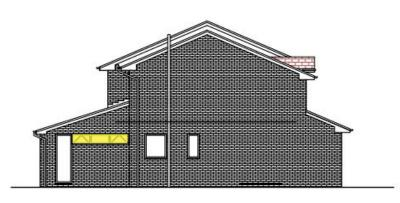








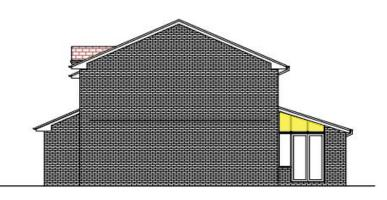
PROPOSED FRONT ELEVATION



PROPOSED SIDE ELEVATION



PROPOSED REAR ELEVATION



PROPOSED SIDE ELEVATION

3 Architects Studio 16, Hold Business Park, Vrexhan Rd, Hold. CH7 IXP T 01352 744889 F 01352 700769 E odnine garchitects.com proteg the Proposed Elevations The Contractor is responsible for checking all claimsions, tolerances and references. Any discrepancy to be notified to ill before proceeding with the work. Where an Item is covered by drawings to different scales, the larger scale drawing is to toke precedence. Do not scale drawings, figured disensions are to be sorted to in all cases. This drawing is copyright © jg architects.

Sun room, bedrooms and garage extensions.

7 Pinewood Road, Drury.

Mr & Mrs M Peers. Scale 1:100 @ A3 200 lis. JIG1398/16 B-A03 sk3 Oct '18

